
COMPANY PROFILE

CFO CRAFT Advisory Services Private Limited










At CFO CRAFT, we offer expert Business Advisory and CFO services to drive organizational success. Our Business Advisory services focus on strategic planning and operational efficiency. As a trusted CFO partner, we specialize in financial management, forecasting and compliance. We help businesses streamline financial processes, implement robust systems, and make data-driven decisions for sustainable growth and long-term value creation.











About Founder

Sudhir Gawandi brings over 25 years of expertise in Business Strategy, Financial Management, and Leadership across diverse industries. With a proven track record as a CFO and Business Head, his areas of expertise include:

- Mergers & Acquisitions (M&A) and seamless integrations
- Strategic business planning and process automation
- ERP system implementation and optimization
- Business restructuring, valuations, and due diligence
- Product pricing strategies
- Tax and transfer pricing management



LEADERSHIP TEAM

•	•	•	•	•	•	•	•	•	•
•	•	•	•	•	•	•	•	•	•
•	•	•	•	•	•	•	•	•	•



Mukesh Gupta Director- Assurance

.



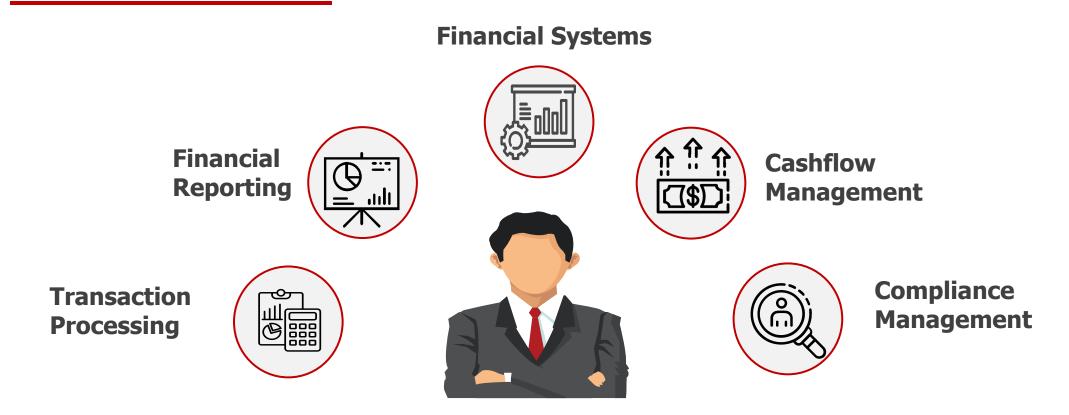
Asmita Vagal Principal - Consultant



CFO Services



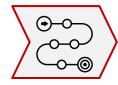
CFO SERVICES



Customised solutions offered for each of the above Services



Transaction Processing



Mapping Processes



Identification of GAPs

- Understanding and Mapping the Current Processes
- Identification of areas for improvisation by comparing Current Process vs Best Practices



Development of Process ____ Developing Standard Operating Procedures (SOPs) for consistency and efficiency



Implementation

— Implementation of the Defined processes



Continuous Improvement

Adapting to Changes in Organisation





Financial Systems













Health check of Accounting system	Optimisation of Default features	Need for Customisation	Liasion with System's Technical team	Controls and Security	
Understanding the existing setup of Accounting System	Activate the default functions and setups in the Accounting System	Identifying unique needs of Organisation for Customisation	Implementation of the Customised features	Defining the user access management to mitigate errors and fraud	



Financial Reporting



Creation of Long-term Financial Plan

Establishing financial strategies for future stability and growth



Identification of Initiatives and KPIs

Defining key goals and performance metrics for strategic projects



Creation of Annual Plan

Developing yearly goals and operational strategies for organizational success



Monthly closure of books

Concluding financial records for each month's performance



Monthly MIS

Compiling and analyzing monthly MIS for real-time decision-making





Cashflow Management



Annual Cash Flow Statement	nnual Cash Flow Monthly Review		Timing of Cash Infusion	() I Credit Lines	
Cash Flow Statement based on Annual Plan/ Budget. Capturing Key Events and working capital requirements	Monthly Forecast based on latest updates and events	Weekly Inflow, outflow and payment schedules	Identifying the need for funds in advance	Evaluation of existing credit lines and opportunity for optimisation	



Compliance Management





Strategic Advisory

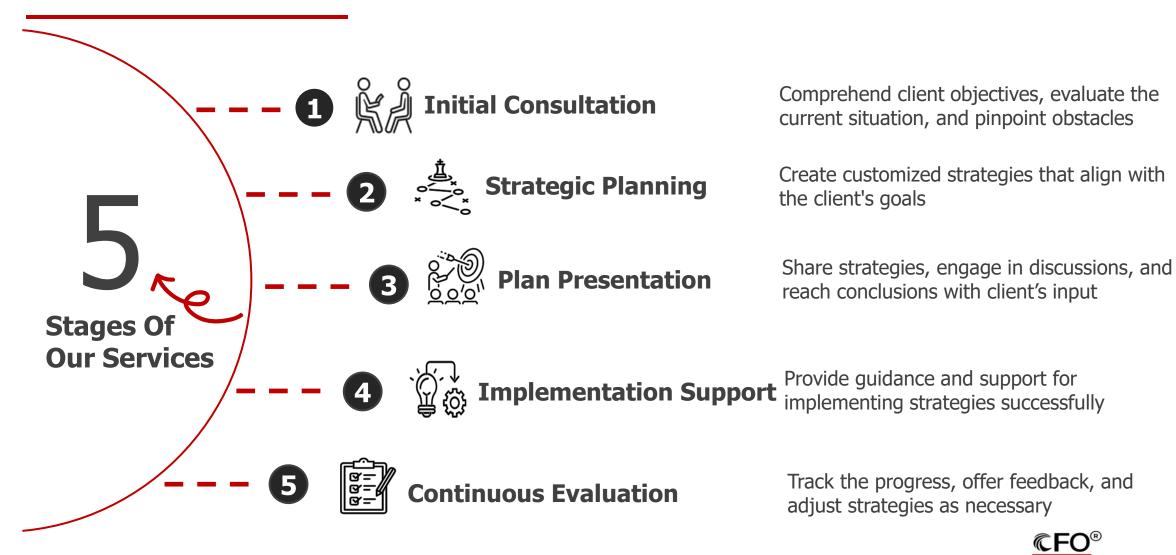


Strategic Support

- Defining the Strategic Road Map
- Identification of Key Initiatives
- Setting Long Term Plan
- Preparation of Annual Plan/ Budget
- Setting Key Performance Indicators (KPIs) for each function/ department
- Implementation of supporting systems and tools
- Monitoring and Review of performance



Stages of Our Services



CRAFT Craines Stories Together

CONTACT US











sudhir.gawandi@cfocraft.com



Aditya Heritage, 502, Near Rustomjee Elanza Avenue, Malad, Mindspace, Malad West, Mumbai, Maharashtra 400064



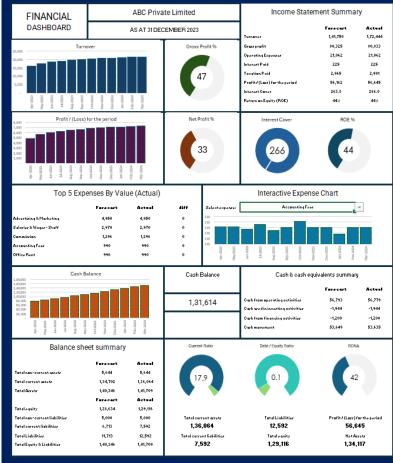
THANK YOU



Back up Slides



Sample: MIS and Dashboards



		Current Month				
	Forecast	Actual	Variance	Variance %	Prior Year	
Turnover	15,750	20,845	5,095	32.3%	17,371	
Cost of Sales	6,825	11,074	(4,249)	(62.3%)	9,120	
Gross profit	8,925	9,771	846	9.5%	8,251	
Gross profit %	56.7%	46.9%	(9.8%)		47.5%	
Other Income	10	10	-	-	10	
Operating Expenses	2,345	2,345			2,116	
Profit / (Loss) before interest & tax	6,590	7,436	846	12.8%	6,145	
Interest Paid	25	25	-	-	25	
Profit / (Loss) before tax	6,565	7,411	846	12.9%	6,120	
Taxation Paid	329	372	(42)	(12.8%)	307	
Profit / (Loss) for the period	6,236	7,039	804	12.9%	5,813	
Retained Earnings - beginning of period	1,12,498	1,12,177	(321)	(0.3%)	40,047	
Dividends Paid	100	100	-		100	
Retained earnings at end of period	1,18,634	1,19,116	483	0.4%	45,759	







Sample SOP: O2C (Order to Cash)





